

STUDY OF THIAZINES AS POTENTIAL ANTICANCER AGENTS

Puneet Chaucer and Praveen Kumar Sharma

School of Chemical Engineering and Physical Sciences, Lovely Professional University, Phagwara, Punjab, India-144411, Email: pk_pandit1982@yahoo.com

Abstract

Anticancer properties of heterocycles containing nitrogen, sulphur and oxygen are the supreme dominating stuffs which can be employed in medicinal and pharmaceutical field. More importantly, their widespread cytotoxic effects in contradiction of various forms of cancer cells, except this their behaviour as receptors as kinase inhibitors, make them additional valuable material. In present days, thiazines derivatives have often involved the attentiveness of medicinal chemist for their exceptional anticancer stuffs. The present article is a review carried out by medicinal and pharmaceutical chemist in the discovery of new potential anticancer agents.

Keywords: Thiazines; Anticancer activities; Heterocycles; Benzothiazines; Phenothiazines; Antitumor; Carcinogens.

Introduction

Now a day heterocycles play a very vital role as medicinal material and can be extracted either from natural substance or synthesized by the use of chemical substances using various methods. Recent literature revels that heterocycles with nitrogen, oxygen and sulphur atom are a chief set of drugs exhibiting very gifted anticancer, antitumor and antibacterial activities (Kaur et al., 2017; Manhas et al., 2017; Sharma et al., 2016, 2017, 2018, 2019; Mudilla et al., 2018, 2019). Based on structure activities relationship studies scientists in present time work on two important modification strategies; either introduction of a new element in parent heterocyclic compounds or substitution of one or two rings containing heteroatoms which will make them potential pharmaceutical or medicinal agents. Keeping in view all these observations and our continuous interest this review summarizes the latest research in the fields of heterocycles consider as potential anticancer agents (Sharma et al., 2018; Kumar et al., 2010, 2013, 2014, 2015, 2016, 2017, 2018, 2019).

Review of Literature

azaphenothiazines Synthesized tetracvclic quinobenzothiazines, and their substitutes compounds were confirmed for cytotoxicity. Synthesized azaphenothiazines tetracvclic quinobenzothiazines effects PHA on (phytohemagglutin A) stimulated proliferative reaction of PBMC and LPS stimulated TNF-A secreted by mentioned cells were also studied. Azaphenothiazines tetracyclic quinobenzothiazines showed differential inhibitory activities in trials and considerably diverse for cytotoxicity. Azaphenothiazines tetracyclic quinobenzothiazines were also tested for growth inhibition of epidermal carcinoma, colon cancer and showed better anticancer activity (Jelen et al., 2013; Singh et al., 2014, 2015, 2016, 2017, 2018, 2019; Kaur et al., 2015, 2017, 2018, 2019).

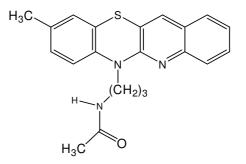


Figure 1 Synthesized azaphenothiazines tetracyclic quinobenzothiazines

Substituted dibenzothiazines are important and well known anticancer agents. Specially Fluoro derivatives such as 5-fluoro-uracil and 5-fluorotryptamine are most effective anticancer agents.Trifluoromethyl substituted 1,4-benzothiazines also consider as effective antitumour agents (Gupta *et al.*, 1985).

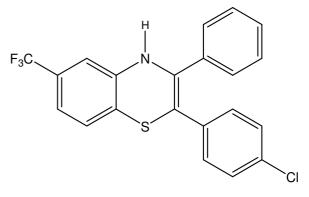


Figure 2 Substituted dibenzothiazines

The synthesis of S-alkenyl derivatives of (trifluoromethyl)-4H-1,2,4-triazole-3-thiol by alkenation reaction along with diverse alkenyl halides. Literature revels that 1,2,4-triazole ring systems have been considered for anticancer activities and consider as anticancer agents(Ilinykh et al., 2013).

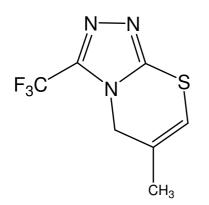


Figure 3 1,2,4-triazole ring systems

Isothiocyanates based heterocumulenes having -N=C=S group that is of vast meaning in synthesis(organic) and exhibit anticancer activity in animals treated along with chemical carcinogens due to their inhibition of carcinogen metabolic activation (Bedane *et al.*, 2015).

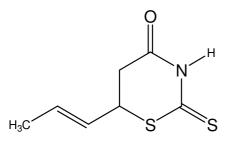


Figure 4 Isothiocyanates based heterocumulenes

Metal complexes $[ML(H_2O)(CH_3OH)x] \cdot nH_2O \cdot (CH_3OH)y(NO_3)z$ [M=Cu, Co, Ni, Cr, VO, Zn, Cd etc) from condensation of substituted 2H-1,3-thiazine-2,6(3H)-dione with thiosemicarbazide exhibit anticancer and antitumor activities (Adly *et al.*, 2011).

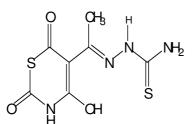


Figure 5 Metal complexes [ML(H2O)(CHBOH)x] nH2O (CHBOH)y(NOB)z [M=Cu, Co, Ni, Ct, VO, Zn, Cd etc) from condensation of substituted 2H-1,3-thiazine-2,6(3H)-dione with thiosemicarbazide

Synthesized substituted pyrimido-thiazine derivatives, containing thiazine moiety which consider as potential anticancer agents (Baharfar *et al.*, 2011).

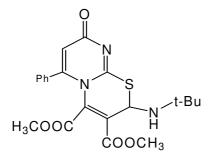


Figure 6 synthesized substituted pyrimido-thiazine derivatives

Heterocycles: primarily O and N atom containing heterocycles indicate advantaged structural subunits in living

organism materials with considerable biological activities equivalent as anticancer activities (Banerjee *et al.*, 2016).

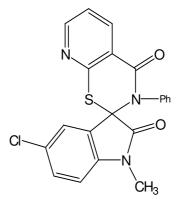


Figure 7 Heterocycles: primarily O and N atom containing heterocycles

Literature revel's that synthesized thiazine's are among the greatest prevailing properties that can be made use of as potential antitumor and anticancer agents (Bozorov *et al.*, 2015).

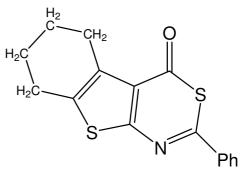


Figure 8 synthesized thiazine's

Indole having pyrido-thiazine diones, are of recent interest due to their excellent activities in biological systems such as anticancer, antitumor, potential CNS activities and antioxidant (Dandia *et al.*, 2004).

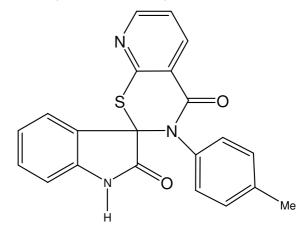


Figure 9 Indole having pyrido-thiazine diones

Synthesized substituted pyrazolo-pyridine were evaluated for antiproliferative activity against HCT-116, PC-3, and HePG-2 cell lines. As well as for anticancer activities and consider as potential anticancer agents (Eissa Ibrahim *et al.*, 2016).

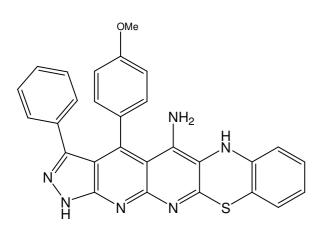


Figure 10 Synthesized substituted pyrazolo-pyridine

Conclusion

Cancer has been still accepted as major health problems which are consider as the basis of mortality and morbidity worldwide in the present time. Thus it's very necessary to develop new anticancer agents possessing different mechanisms of action to remove this problem completely. This review paper is a step in the discovery of new anticancer agents.

Reference

- Adly, OMI. (2011). Synthesis, molecular modeling, thermal and spectral studies of metal complexes of hydrazone derived from 5-acetyl-4-hydroxy-2H-1,3-thiazine-2,6(3H)-dione and thiosemicarbazide. Spectrochimica Acta, Part A, 79(5): 1295-1303.
- Baharfar, R. and Baghbanian, S.M. (2011). An efficient onepot synthesis of pyrimido[2,1-b][1,3]thiazine derivativesby reaction of activated acetylenes, thiouracils, and isocyanides., Tetrahedron Letter, 52(45): 6018–6020.
- Banerjee, B. (2016). Recent developments on ultrasoundassisted one-pot multicomponen reactions of biologically active heterocycles. Ultrasonics Sonochemistry, 35(A): 15-35.
- Bedane, K.G. and Singh, G.S. (2015). Reactivity and diverse synthetic applications of acyl isothiocyanates., Arkivoc, 6: 206-245.
- Bozorov, K. and Zhao, J.Y. (2015).Recent developments regarding the use of thieno[2,3-d]pyrimidin-4-one derivatives in medicinal chemistry, with a focus on their synthesis and anticancer properties. European Journal of Medicinal Chemistry, 102: 552-573.
- Dandia, A. and Arya, K. (2004).Microwave assisted green chemical synthesis of novel spiro[indole-pyrido thiazines]: a system reluctant to be formed under thermal conditions. Tetrahedron, 60(24): 5253–5258.
- Eissa, I.H. and El-Naggar, A.M. (2016).Design, synthesis, molecular modeling and biological evaluation of novel 1H-pyrazolo[3,4-b]pyridine derivatives as potential anticancer agents. Bioorganic Chemistry, 67: 43-56.
- Gupta, R.R. and Kumar, M. (1986).Synthesis OF 6trifluoromethyl-4H-1,4-benzothiazine as possible anticancer agents, Journal of fluorine chemistry, 31(1): 19-24.
- Ilinykh Elena, E.S. and Il'inykh, S. (2013). Synthesis of novel fluorine- and iodine-containin [1,2,4]triazolo [3,4-b][1,3]thiazines based 3-(alkenylthio)-5-

(trifluoromethyl)-4H-1,2,4-triazole-3-thiols., Journal of fluorine chemistry, 149: 24–29.

- Jelen, M. and Pluta, K. (2013).Synthesis and selected immunological properties of substituted quino[3,2b]benzo [1,4]thiazinesq., European Journal of Medicinal Chemistry, 63: 444-456.
- Kaur, G. and Sharma, P.K. (2017). A review on antimicrobial activities of important thiazines based heterocycles. Drug Invent. Today, 9(3): 23-25.
- Kaur, H. (2017). Synthesis and Characterization of Antitubercular Triazine-Chalcone Hybrid Molecules, Asian J. Chem., 29: 2084-2090.
- Kaur, H. (2015). Antitubercular Activity and Phytochemical Screening of Selected Medicinal Plants. Orient J Chem., 31(1): 597-600.
- Kaur, H. (2017). *Plumbago auriculata* leaf extract-mediated AgNPs and its activities as antioxidant, anti-TB and dye degrading agents, J. Biomater. Sci. Polym. Ed., 28(16): 1847-1858.
- Kaur, H. (2018). Utilization of biogenic tea waste silver nanoparticles for the reduction of organic dyes, Mater Res Express., 5(5): 1-21
- Kaur, H. (2019). Biosynthesis, anti-TB activity and degradation of dyes by silver nanoparticles, Asian J. Chem. 31(10): 2397-2402.
- Kaur, H. (2019). Bioremediation of textile waste water by plant ash, Foods raw mater, 7(2): 240-246
- Kumar, A. (2018). Synthesis and Characterization of Polyaniline Membranes with Secondary Amine Additive containing N, N'-Dimethyl Propylene Urea for Fuel Cell Application. Int J Hydrogen Energ., 43: p.21715-21723
- Kumar, A. (2010). Aquachlororuthenium(III) Catalyzed Oxidation of some Sugars by Alkaline Potassium Bromate :A kinetic Study, Alfa Universal-An International Journal of Chemistry,1(2): 87-95.
- Kumar, A. (2013). A Theoretical Approach to the Study of Some Plant Extracts as Green Corrosion Inhibitor for Mild Steel in HCl Solution, Orient J Chem., 29(1): 277-283
- Kumar, A. (2013). Comparative Study of Kinetics of Catalyzed Oxidation of D (+) galactose and lactose by Ruthenium (III) in Alkaline Medium, Orient J Chem., 29(2): 815-821.
- Kumar, A. (2013). Spectral Study of Ruthenium (III) Catalyzed Oxidation of Maltose by Potassium Permagnate in Acidic Medium, Orient J Chem., 29(2): 441-450.
- Kumar, A. (2013). Phenobarbital: A New and Effective Corrosion Inhibitor for Mild Steel in 1 M HCl Solution, Asian J. Chem., 25(17): 9808-9812
- Kumar, A. (2014). Comparative study of Ruthenium (III) catalyzed oxidation of D(+)Xylose both in acidic and alkaline medium, Oxid Commun., 37(1): 179–192.
- Kumar, A. (2014). Partial Molar Volumes of Aluminium Chloride, Aluminium Sulphate and Aluminium Nitrate in Water-rich Binary Aqueous Mixtures of Tetrahydrofuran, Orient J Chem., 30(4): 2037-2041.
- Kumar, A. (2015). Mustard oil assisted green synthesis of Nanomagnetites, J. Mater. Environ. Sci. 6(4) : 1105-1110
- Kumar, A. (2015). Thermodynamic Study of Copper Sulphate and Zinc Sulphate in Water and Binary

Aqueous Mixtures of Propylene Glycol, Orient J Chem., 31(1): 363-369.

- Kumar, A. (2015). Thermodynamic and transport studies of some aluminium salts in water and binary aqueous mixtures of tetrahydrofuran, J. Mater. Environ. Sci. 6(5): 1330-1336.
- Kumar, A. (2017). Waste Cooking Oil as a Rejuvenating Agent in Aged Bitumen, International Journal of Control Theory and Applications, 10(30):127-134.
- Kumar, A. (2016). Ethambutol: A new and effective corrosion inhibitor of mild steel in acidic medium, Russ J Appl Chem., 89: 1158.
- Kumar, A. (2018). An investigation on mitigation of corrosion of aluminium by origanum vulgare in acidic medium, Prot. Met. Phys. Chem. Surf., 54(1): 148-152.
- Kumar, A. (2017). Shatavari (*Asparagus racemosus*) as green corrosion inhibitor of aluminium in acidic medium, J. Mater. Environ. Sci. 8(12): 4284-4291.
- Kumar, A. (2018). The inhibition action of analgin on the corrosion of mild steel in acidic medium: A combined theoretical and experimental approach, J Mol Liq., 263: 454-462.
- Kumar, A. (2018). Effect of Cosolvents DMSO and Glycerol on the Self-Assembly Behavior of SDBS and CPC: An Experimental and Theoretical Approach, J Chem Eng Data., 63(8): 3083-3096
- Kumar, A. (2018). Influence of BSA on micelle formation of SDBS and CPC: An experimental–theoretical approach of its binding properties, J Mol Liq., 271: 443-451.
- Kumar, A. (2019). Electrochemical behavior and Computational analysis of Phenylephrine for corrosion inhibition of Aluminium in acidic, Metall Mater Trans A., 50(1): 468-479.
- Kumar, A. (2019). Potential of Venlafaxine in the inhibition of mild steel corrosion in HCl: insights from experimental and computational studies, Chem Pap., 73(9): 2255–2264
- Manhas, M. and Sharma, P.K. (2017). A review: Different approach of bioactive pyrimidobenzothiazoles synthesis. Drug Invent. Today, 9(3): 18-22.
- Mudila, H. (2018). An insight into Cadmium poisoning and its removal from aqueous sources by Graphene Adsorbents. Int J Environ Heal R., 29(1): 1-21.
- Mudila, H. (2019). Critical analysis of polyindole and its composites in supercapacitor application, Materials for Renewable and Sustainable Energy, 8(2): 1-19.
- Sharma, P.K. (2018). Synthesis of Starting Heterocycles: 2-Aminobenzothiazoles, 2-Aminothiazoles and 2-Aminobenzenethiols – Potential Precursors for Macroheterocycles Macroheterocycles, 11(3): 316-321.
- Sharma, R. (2016). Synthesis and Crystal structure of [chlorobis(triphenylphosphino)(p-chlorobenzaldehyde thiosemicarbazone)] copper(I) complex, J. Chem. Sci. 128:185-191.

- Sharma, R. (2016). Synthesis, structure and cytotoxicity evaluation of complexes of N1-substituted-isatin-3thiosemicarbazone with copper(I): Inorganica Chimica Acta, 449: 119–126.
- Sharma, R. (2016). Variable coordinating activity of sulfur in silver(I) complexes with thiophene based N1substituted thiosemicarbazones: First case of thiopheneyl-thione sulfur bridging in a dinuclear complex, J. Chem. Sci. 128:1103–1112.
- Sharma, R. (2017). A new method in estimation of total hexavalent chromium in Portland pozzolan cement, Materiales de ConstruCCion, 67: e116.
- Sharma, R. (2017). Influence of Chromate Reducers on Cement Hydration, Russ J Appl Chem., 90: 467-473.
- Sharma, R. (2018). Influence of rice husk ash and rice tiller ash along with chromate reducing agents on strength and hydration properties of Ordinary Portland Cement, Constr Build Mater., 169: 843-850.
- Sharma, R. (2018). Enhancement in anti-tubercular activity of indole based thiosemicarbazones on complexation with copper(I) and silver(I) halides: Structure elucidation, evaluation and molecular modeling, Bioorg. Chem., 80: 303–318.
- Sharma, R. (2019). The influence of substituents at C2/N1 atoms of pyridine-2formaldeyhde-/benzaldehyde-N1-substituted thiosemicarbazones on the type of copper(I) complexes, Polyhedron, 158: 449–457.
- Sharma, R. (2018). Synthesis, crystal structure and DFT calculations of copper(I) complex of 2-nitrobenzaldehyde-N1- methylthiosemicarbazone, Indian J. Chem., 57A: 1138-1143.
- Singh, G. (2019). Investigations on antioxidant properties of Thiosemicarbazone based schiff bases of chromone derivatives, Rasayan J. Chem., 12: 2267-2272.
- Singh, G. (2018). Synthesis and Investigations on Antioxidant Behaviour of Chromone Based Semicarbazones. Orient J Chem., 34: 3095.
- Singh, G. (2017). Synthesis and antimicrobial activity of thiosemicarbazide induced hydrazone of 4-oxo-4H-chromene-3-carbaldehyde. AIP Conference Proceedings, 1860: 20064.
- Singh, G. (2016). Synthesis, structure and cytotoxicity evaluation of complexes of N1-substituted-isatin-3thiosemicarbazone with copper (I) halides Inorg. Cimica Acta, 449:119 – 126.
- Singh, G. (2015). Synthesis and antimicrobial activity of Thiosemicarbazone induced Hydrazone of 2-Anilino-3formylchromone Journal of Chem. and Pharm. Res., 7: 599-605
- Singh, G. (2014). Anion Recognition Properties of Chromone-Based Organic Nanoparticles and Organic-Inorganic Hybrid Nanoparticles. Analytical Methods, 6: 5620 – 5626.